


Types:	681.1	691.1
	682.1	691.2
	683.1	692.1
	684.1	693.1
	685.1	
	686.1	
	687.1	



Manufacturer:

sera GmbH

sera-Straße 1 34376 Immenhausen Germany Tel.: +49 5673 999-00 Fax: +49 5673 999-01

info@sera-web.com www.sera-web.com

Keep the operating instructions for future use!

÷

Please state here the exact type of your dosing valve. (can be read off the product description on the dosing valve)

Туре

These data are important in case of queries or for ordering spare parts and must absolutely be stated.

Translation of the original operating instructions!





Content

1. General	
1.1 General user information4	
1.2 Symbols and notes used in these operating instructions4	
1.3 Quality instructions	
2. Safety instructions	
2.1 Personnel qualification and training5	1
2.2 Dangers in case of inobservance of the safety instructions	1
2.3 Safety conscious working5	
2.4 Safety instructions for owner / operator5	
2.5 Safety instructions for maintenance, servicing and installation work	
2.6 Arbitrary modification and production of spare parts6	
2.7 Improper operations6	į
2.8 Intended use6	j
2.9 Personal protection for maintenance and service6	į
3. Transport and storage7	
3.1 General7	
3.2 Storage	
4. Product description	ļ
4.1 Temperature range	,
5. Technical data / Dimensions	;
5.1 691.1	,
5.2 691.2	ļ
5.3 692.1	ļ
5.4 693.1	ļ
5.5 681.1 687.1	
6. Installation	
7. Decommissioning	
8. Disposal	
8.1 Dismantling and transport	
8.2 Complete disposal	
9. Clearance certificate	į



1. General

1.1 General user information

The regulations applicable to the place of installation are to be observed before the commissioning and during the operation of the product from **sera**.

Always read these instructions and particularly the safety instructions before installation and commissioning of the **sera** product.

1.2 Symbols and notes used in these operating instructions

Notes	Dar	nger t	уре	Meaning
(Text and symbol)		Risk of injury	Dam. to property	(in the operating instructions)
DANGER!	x	x	X	Identifies imminent danger that could lead to death or serious injury if not avoided.
	x	X	X	Indicates a potentially dangerous situation that could lead to death or serious injury and damage to property if not avoided.
		X	X	Indicates a potentially dangerous situation that could lead to slight or minor injury or damage to property if not avoided.
			X	Indicates a potentially dangerous situation that could lead to damage to property if not avoided.
NOTE!				Indicates information which help to facilitate the work and is useful for a trouble-free operation.



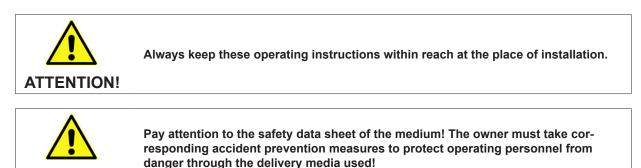
1.3 Quality instructions

Observance of these operating instructions and, in particular, the safety instructions, helps to

- avoid dangers to persons, machines and environment,
- increase reliability and service life of the product and the complete system,
- reduce repair cost and downtime.

The **sera** quality management and quality assurance system for pumps, systems, valves and fittings and compressors is certified according to ISO 9001:2008.

The sera products meet the valid safety and accident prevention regulations.



2. Safety instructions

WARNING!

2.1 Personnel qualification and training

The personnel for operation, maintenance, inspection and installation must be suitably qualified for their tasks. The owner must clearly define responsibility and supervision of the personnel.

If the personnel do not have the knowledge required, then personnel is to be trained and instructed correspondingly. Such training can be provided by the manufacturer / supplier upon order of the owner. In addition, the owner has to ensure that personnel have understood the operating instructions completely.

2.2 Dangers in case of inobservance of the safety instructions

Inobservance of these safety instructions can result in danger to persons, hazards to the environment and damage to the product.

Inobservance of the safety instructions may lead to:

- Failure of important functions of the product/system.
- Inobservance of prescribed methods for maintenance and servicing.
- Danger to persons through chemical influences.
- Hazards to the environment through leaking dangerous media.

2.3 Safety conscious working

The safety instructions specified in this operating manual, the national regulations for accident prevention, the safety regulations for the pumped medium valid at the place of installation as well as internal working-, operating-, and safety instructions of the owner are to be observed.

2.4 Safety instructions for owner / operator

Leaking hazardous delivery media supplies are to be disposed off in such a way that any danger to persons and the environment is excluded. The legal regulations are to be observed.



2.5 Safety instructions for maintenance, servicing and installation work

The owner must ensure that any maintenance-, servicing- and installation work is only entrusted to authorized and suitably qualified personnel who have carefully read and understood the operating instructions.

Only those spare parts are to be used which meet the requirements of the specified operating conditions.

Threaded joints and connections may only be disconnected when the system is not under pressure.

2.6 Arbitrary modification and production of spare parts

Modifications of or changements to the product are only permitted after previous agreement of the manufacturer. Original spare parts and accessories which were approved by the manufacturer are essential for safety reasons.



If the product is modified without au-thorization of the manufacturer or spare parts are used which are not approved, any warranty claim becomes null and void.

2.7 Improper operations

Operating safety of the supplied product is only guaranteed if the product is used as intended, according to the descriptions in Chapter "Intended use" of these operating instructions.

2.8 Intended use

The **sera** product is only to be deployed according to the intended purpose stated in the product description. If the product is to be used for other applications, then the suitability of the suction lance for the new operating conditions must be discussed with **sera** beforehand!

Criteria for operation of the product in accordance with the intended use:

- Observe characteristics of the medium (please see safety- and product data sheet of the delivery medium – the safety data sheet is to be provided by the supplier / owner of the pumped medium).
- Resistance of the materials which come into contact with the pumped medium.
- Operating conditions at the place of installation.
- Temperature of the pumped medium.
- Max. pressure of the product.

2.9 Personal protection for maintenance and service

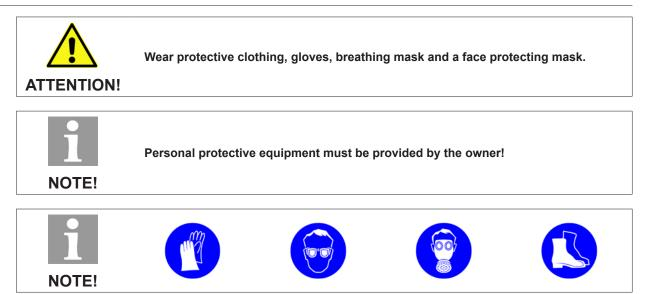
National safety regulations for the pumped medium must strictly be adhered to.

In case of accidents check whether the following substances are emitted:

- Leaking fluids.
- Leaking vapours.

Emissions are to be monitored by corresponding controly systems of the total installation.





3. Transport and storage

3.1 General

sera - products are checked for perfect condition and function previous to shipment. Check for transport damage immediately after arrival of goods. If damage is found, this is to be reported immediately to the responsible carrier and the manufacturer.

i	The packaging material must be disposed of appropriately!
NOTE!	

3.2 Storage

An undamaged packaging protects the unit during storage and should only be opened when the product is installed.

Proper storage increases the service life of the product and includes prevention of negative influences such as heat, moisture, dust, chemicals etc.

The following storage specifications are to be obsered:

- Storage place: cool, dry, dustfree and slightly ventilated
- Storage temperature between +2°C and +40°C
- Relative air humidity not more than 50 %.
- The maximum storage time is 12 months.

If these values are exceeded, metal products should be sealed in foil and protected from condensation water with a suitable desiccant.

Do not store solvents, fuels, lubricants, chemicals, acids, disinfectants and similar in the storage room.



4. Product description

sera dosing valve prevents that the liquid penetrates from the system ready for treatment into the dosing line.



4.1 Temperature range

The temperature range of the dosing valves is between 0°C und +40°C (in relation to water).

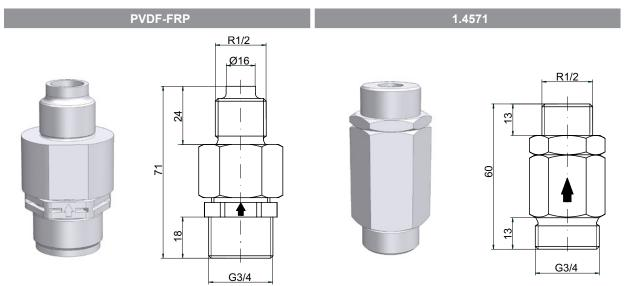
The temperature range changes depending on the medium ▶ this must be checked by the owner.

5. Technical data / Dimensions

5.1 691.1

	Materials			Nominal width	Max. admissible operating pres- sure ¹⁾	Max. flow rate	Max. pump stroke capacity	Opening pressure
Housing	Seal	Valve ball	Spring	DN	bar	up to l/h	cm ³	bar
PVDF- FRP	FPMEPDMFEP-cov.	 Glass PTFE 1.4401 	2.4610 (Hastelloy C4)	8	10	200	20	■ 0,5 ■ 1,5
1.4571	FPMEPDMFPM-cov.	GlassPTFE1.4401	2.4610 (Hastelloy C4)	8	63	200	20	1,0

¹⁾ for 20°C (water)

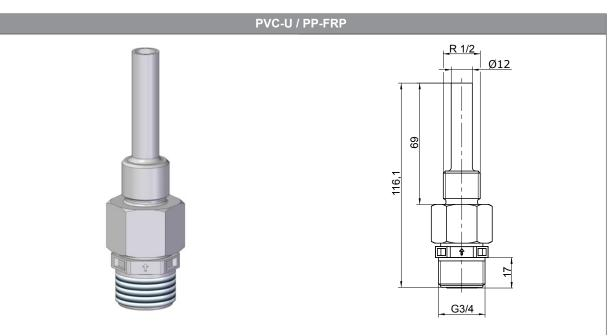




5.2 691.2

Materials			Nominal width	Max. admissible operating pres- sure ¹⁾	Max. flow rate	Max. pump stroke capacity	Opening pressure	
Housing	Seal	Valve ball	Spring	DN	bar	up to l/h	cm ³	bar
PVC-U PP-FRP	FPM FPDM	■ PTFE	2.4610 (Hastelloy C4)	8	10	200	20	0,5

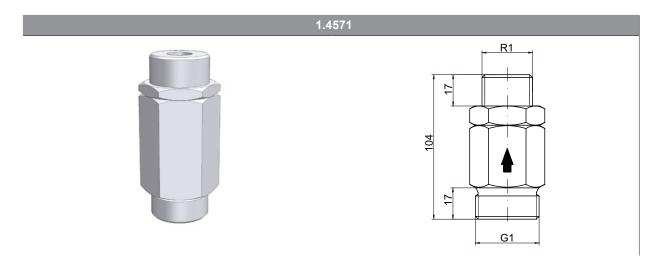
¹⁾ for 20°C (water)



5.3 692.1

	Materials				Max. admissible operating pres- sure ¹⁾	Max. flow rate	Max. pump stroke capacity	Opening pressure
Housing	lousing Seal Valve ball Spring		DN	bar	up to l/h	cm ³	bar	
1.4571	FPMEPDMFPM-cov.	GlassPTFE1.4401	2.4610 (Hastelloy C4)	15	40	600	100	1,0

 $^{1)}$ for 20°C (water)

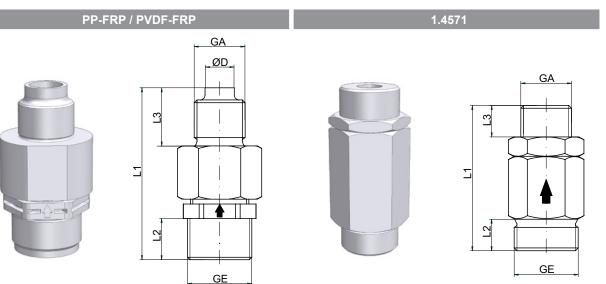




5.4 693.1

Materials			Nominal width	Max. admissible operating pres- sure ¹⁾	Max. flow rate	Max. pump stroke capacity	Opening pressure	
Housing	Seal	Valve ball	Spring	DN	bar	up to l/h	cm³	bar
PP-FRP PVDF- FRP	FPMEPDMFEP-cov.	GlassPTFE1.4401	2.4610 (Hastelloy C4)	20	10	1100	190	■ 0,5 ■ 1,5
1.4571	FPMEPDMFPM-cov.	GlassPTFE1.4401	2.4610 (Hastelloy C4)	20	25	1100	190	1,0

¹⁾ for 20°C (water)



Werkstoff	GA Outlet	GE Inlet	L1	L2	L3	D
				m	m	
PP-FRP	R1 1/4	G1 1/4	101	25	31	25
PVDF-FRP	R1 1/4	G1 1/4	101	24	31	25
1.4571	R1 1/4	G1 1/4	119	20	20	



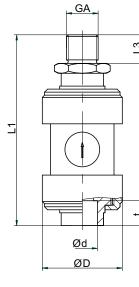
5.5 681.1 ... 687.1

Туре	Nominal width Max. admissible operating pressu- re ¹⁾		Max. flow rate	Max. pump stroke capacity	Opening pres- sure
	DN	bar	up to l/h	cm ³	bar
681.1	10	10	200	20	
682.1	15	10	600	100	
683.1	20	10	1100	190	■ 0,05
684.1	25	10	1500	250	■ 1,5
685.1	32	10	2000	700	
686.1	40	10	4000	1400	
687.1	50	10	6000	2000	

¹⁾ for 20°C (water)



Materials										
Туре	Housing	Seal	Spring							
681.1 687.1	PVC-U PP	FPM EPDM	1.4401-PTFE-cov.							
	PVDF	FPM	1.4401-PTFE-cov.							




	Materials	Туре	DN	GA Outlet	L1	L3	D	d	t
L3							mm		
		681.1	10	R1/2	125,5	17	53	16	16,5
		682.1	15	R1/2	125,5	17	53	20	16,5
1		683.1	20	R3/4	142,5	19	63	25	19,5
	PVC-U	684.1	25	R1	156,5	22	71	32	22,5
		685.1	32	R1 1/4	176,5	24	86	40	26,5
		686.1	40	R1 1/2	201,5	24	101	50	31,5
- I		687.1	50	R2	236,5	28	118	63	38,5
		681.1	10	R1/2	118	17	53	16	13
		682.1	15	R1/2	123,5	17	53	20	14,5
<u> </u>		683.1	20	R3/4	142	19	63	25	16
	■ PP ■ PVDF	684.1	25	R1	156	22	71	32	18
4		685.1	32	R1 1/4	177,5	24	86	40	20,5
		686.1	40	R1 1/2	203,5	24	101	50	23,5
		687.1	50	R2	240,5	28	118	63	27,5



6. Installation

- The dosing valves are installed in the pressure line (1).
- The installation / operating position is arbitrary.
- \blacksquare Flow direction is marked with an arrow (2) .

Example of installation:



7. Decommissioning

The following points must be observed when you decommission:

- Switch off the unit.
- Disconnect the unit from the power supply.
- Empty the product.



After the chemical was drained, rinse the unit / product with water or a suitable medium until there are no more chemical residues! Note the compatibility of the rinsing medium with the chemical according to the safety data sheet.

Exothermic reactions must be avoided by all means!

8. Disposal

Shut-down the product. Please see "Decommisioning".

8.1 Dismantling and transport

Package the suction lance and ship.



A clearance certificate must be filled in when systems are returned to the manufacturer (see Chapter "Clearance certificate").

Acceptance will be rejected if this clearance certificate is not attached.

12

Dosing valves



Operating instructions



8.2 Complete disposal

- Remove all fluid residues.
- Dismount materials and send them to a suitable waste disposal company!



9. Clearance certificate



Inspection / repair of machines and machine parts is only carried out after the opposite clearance certificate was filled in correctly and completely by authorized and qualified personnel.



Acceptance will be refused if parts are returned to the manufacturer without a proper clearance certificate.

All industrial companies are obligated by the legal provisions for occupational health, e.g. the workplaces ordinances, the Ordinance on Hazardous Substances, the regulations for prevention of accidents and the environmental protection regulations such as the Waste Management Act and the German Household Water Act to protect their employees or man and the environment from detrimental effects when handling hazardous substances.

Should special safety precautions be necessary despite careful draining and cleaning of the product the necessary information are to be provided.

Machines which are operated with radioactive media shall only be inspected and/or repaired in the safety area of the owner by a sera specialized fitter.

The clearance certificate is part of the inspection-/repair order. sera reserves the right to refuse acceptance of the order for other reasons.



Please make a copy and leave the original with the operating instructions! (can also be downloaded from: www.sera-web.com)



Product								
Туре			Serial-	No.				
51.1								
he product was carefully	emptied before shippir	ng / delivery, a	and cleaned ins	ide and ou	ıtside.			YES
Conveying medium								
Designation			Concentrat	ion			(%
						▲		$\mathbf{}$
Properties								
Please tick!		Toxic	Corrosive	Flammable	Oxio	dising	Unhe	ealthy
either of the listed properties,	Harmless				A	3		
nen enclose the appropriate afety and handling instruc-		Explosiv				Bio-		
ons.		Explosiv	e Dangerous for the environment			ardous	Rauic	oactive
he product was used with		substances ar	nd came up with	labeling		YES		
equirements and pollution	prone media in contact.					NO		
Special security arrangements with respect to health or wa			ter-hazardous media			□ not required		
re in the further handling						require	ed	
he following safety precau	tions regarding rinsing, re	esidual liquids	and waste dispo	osal are req	uired:			
The following safety precau Process data The product was used with					uired:			
Process data					uired:		Ŀ	bar
Process data The product was used with Temperature		onditions desc	ribed conveying		uired:		Ŀ	par
Process data The product was used with Temperature		onditions desc °C	ribed conveying		uired:		E	par
Process data The product was used with Temperature		onditions desc °C	ribed conveying Pressure phone:		uired:		E	Dar
Process data The product was used with		onditions desc °C Tele	ribed conveying Pressure		uired:		E	par
Process data The product was used with Temperature Sender Company: Contact person:		onditions desc °C Tele FAX E-ma	ribed conveying Pressure		uired:			par
Process data The product was used with Temperature Sender Company: Contact person: Address:	the following operating contract of the following operating contract of the second sec	onditions desc °C Tele FAX FAX FAX Your safety certific	ribed conveying Pressure phone: ail: order No: ate (Clearance	medium:		peen c		
Process data The product was used with Temperature Sender Company: Contact person: Contact per	the following operating contract of the following operating contract of the information in this seturned parts were care	onditions desc °C Tele FAX FAX Fully cleaned.	ribed conveying Pressure phone: ail: order No: ate (Clearance	medium:		peen c		



NOTES